Biotinylated Human CD3E&CD3D/CD3 epsilon&CD3 delta Protein





Description	
Source	Recombinant Biotinylated Human CD3E&CD3D/CD3 epsilon&CD3 delta Protein is expressed from HEK293 with hFc tag and Avi tag at the C-Terminus.
	It contains Asp23-Asp126(CD3E) & Phe22-Ala105(CD3D).
Accession	P07766(CD3E)&P04234(CD3D)
Molecular Weight	The protein has a predicted MW of 40 kDa (CD3E) and 35.4 kDa (CD3D). Due to glycosylation,the protein migrates to 48-60 kDa based on Tris-Bis PAGE result.
Endotoxin	Less than 1EU per μg by the LAL method.
Purity	> 95% as determined by Tris-Bis PAGE
	> 95% as determined by HPLC
Formulation and	Storage

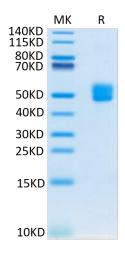
Formulation	Lyophilized from 0.22µm filtered solution in PBS (pH 7.4). Normally 8% trenalose is added as protectant before lyophilization.
Reconstitution	Centrifuge the tube before opening. Reconstituting to a concentration more than 100 µg/ml is recommended. Dissolve the lyophilized protein in distilled water.
Storage	-20 to -80°C for 12 months as supplied from date of receipt20 to -80°C for 3-6 months in unopened state after reconstitution. 2-8°C for 2-7 days after reconstitution. Recommend to aliquot the protein into smaller quantities for optimal storage. Please minimize freeze-thaw cycles.

Background

T-cell surface glycoprotein CD3 epsilon&CD3 delta chain, also known as CD3E&CD3D , are single-pass type I membrane proteins. When antigen presenting cells (APCs) activate T-cell receptor (TCR), TCR-mediated signals are transmitted across the cell membrane by the CD3 chains CD3D, CD3E, CD3G and CD3Z. All CD3 chains contain immunoreceptor tyrosine-based activation motifs (ITAMs) in their cytoplasmic domain.

Assay Data

Tris-Bis PAGE

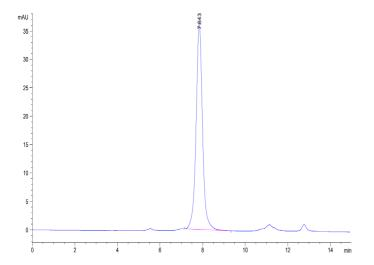


Biotinylated Human CD3E&CD3D on Tris-Bis PAGE under reduced condition. The purity is greater than 95%.

SEC-HPLC



Assay Data

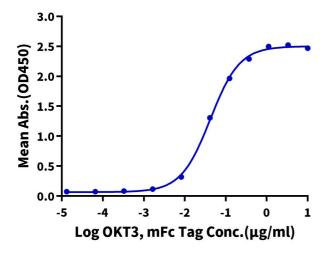


The purity of Biotinylated Human CD3E&CD3D was greater than 95% as determined by SEC-HPLC.

ELISA Data

Biotinylated Human CD3E&CD3D, hFc Tag ELISA

0.1μg Biotinylated Human CD3E&CD3D, hFc Tag Per Well



Immobilized Biotinylated Human CD3E&CD3D, hFc Tag at 1µg/ml (100µl/Well) on streptavidin (5µg/ml) precoated plate. Dose response curve for OKT3, mFc Tag with the EC50 of 42.1ng/ml determined by ELISA.